

# DISNEY DREAM & DISNEY FANTASY DECK PLANS





#### STATEROOM AMENITIES

Staterooms have tub/shower, flat-screen TV, ample closet space, in-room safe, hair dryer, phone with voicemail messaging and individual climate control.

Exact amenities described may vary slightly depending on stateroom location. Stateroom Categories subject to change.

11B Standard Inside Stateroon

11C Standard Inside Stateroom

### Concierge Royal Suite

WITH VERANDAH (Category R) One master bedroom with queen-size bed, one wall pull-down double bed, and one wall pull-down single bed in living room, two bathrooms, rain shower, whirlpool tub, living room, dining salon, pantry, wet bar,



#### Concierge 1-Bedroom Suite with Verandah (Category T)

**E** Elevator

Connecting Staterooms

\* Solid white wall Verandal

One bedroom with queen-size bed, living area with double convertible sofa, one wall single pull-down bed in living room, walk-in closets, with rain shower, private verandah. SLEEPS 5 • 622 SQ. FT., INCLUDING VERANDAH



### Concierge Family Oceanview Stateroom WITH VERANDAH

(Category V) Queen-size bed, double convertible sofa, upper berth pull-down bed, full bath with round tub and shower, plus half bath. SLEEPS 5 • 306 SQ. FT., INCLUDING VERANDAH



#### DELUXE FAMILY Oceanview Stateroom WITH VERANDAH (Category 4)

Queen-size bed, single convertible sofa, wall pull-down bed (in most) and upper berth pull-down bed (in some), split bath with round tub (in most) and shower. SLEEPS 4-5 • 299 SQ. FT.,



### Deluxe Oceanview STATEROOM WITH Verandah

(Categories 5, 6 and 7) Queen-size bed, single convertible sofa, upper berth pull-down bed (if sleeping four), SLEEPS 3-4 • 246 SQ. FT., INCLUDING VERANDAH



#### Deluxe Family DELUXE OCEANVIEW Oceanview Stateroom Stateroom (Category 9)

(Category 8) Queen-size bed, single convertible sofa, wall pulldown bed (in most) or upper berth pull-down bed (in some),



Queen-size bed, single

convertible sofa, upper berth

pull-down bed (in some), split

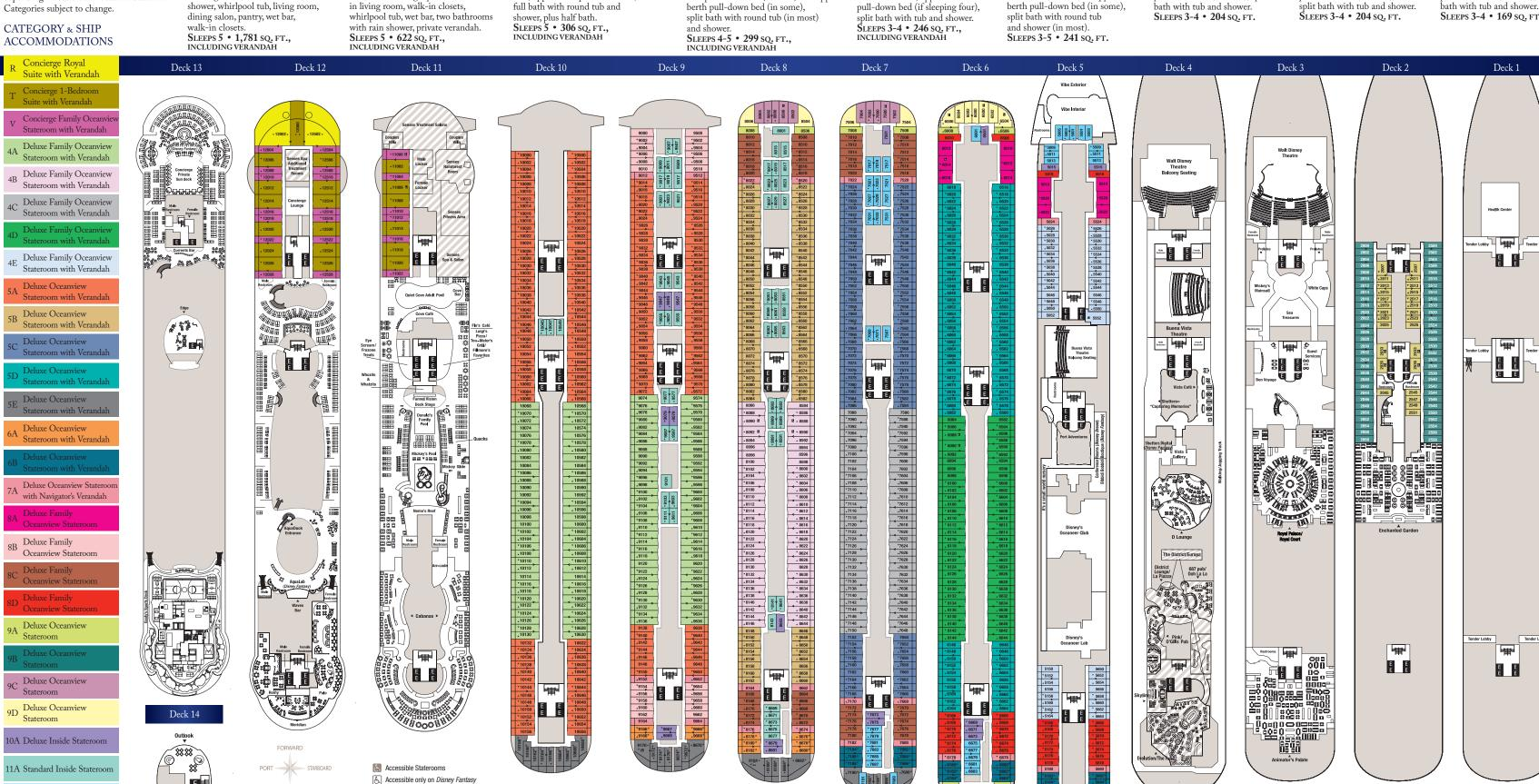
# Deluxe Inside

Stateroom (Category 10) Queen-size bed, single convertible sofa, upper berth pull-down bed (in some), plit bath with tub and shower. **SLEEPS 3-4 • 204 SQ. FT.** 



### STANDARD INSIDE Stateroom

(Category 11) Queen-size bed, single convertible sofa, upper berth oull-down bed (in some), bath with tub and shower. SLEEPS 3-4 • 169 SQ. FT.





# DISNEY MAGIC & DISNEY WONDER DECK PLANS





#### STATEROOM AMENITIES

Staterooms have tub/shower, flat-screen TV, ample closet space, in-room safe, hair dryer, phone with voicemail messaging and individual climate control.

Exact amenities described may vary slightly depending on stateroom location. Stateroom Categories subject to change.

#### CATEGORY & SHIP ACCOMMODATIONS



#### CONCIERGE ROYAL SUITE WITH VERANDAH (Category R)

Two bedrooms (one with queen-size bed; one with two twin beds and two pull-down upper berths), two and a half bathrooms ncluding whirlpool tubs, living room, media library with wall pull-down bed, dining salon, pantry, wet bar and walk-in closets. SLEEPS 7 • 1,029 SQ. FT.,

INCLUDING VÉRANDAH



#### Concierge 2-Bedroom Suite with Verandah (Category S)

Two bedrooms (one with queen-size bed; one with two twin beds and two pull-down upper berths), whirlpool tub, living area with convertible sofa, walk-in closets, wet bar, DVD player, two and a half bathrooms, private verandah, Concierge service.

SLEEPS 7 • 945 SQ. FT., INCLUDING VERANDAH



#### Concierge 1-Bedroom Suite with Verandah (Category T)

Queen-size bed, wall pull-down bed (in most), living area with double convertible sofa, walk-in closets, wet bar, DVD player, two bathrooms, private verandah, Concierge service.



#### Deluxe Family Oceanview Stateroom WITH VERANDAH (Category 4)

Queen-size bed, single convertible sofa, pull-down upper berth (in most), privacy divider, split bath, private verandah. SLEEPS 5 • 304 SQ. FT.,

Deck 6

INCLUDING VERANDAH



DELUXE OCEANVIEW

WITH VERANDAH

(Category 5 and 6)

Queen-size bed, single

convertible sofa, pull-down upper

Deck 5

berth (in some) privacy divider,

split bath, private verandah.

SLEEPS 3-4 • 268 SQ. FT.,

INCLUDING VERANDAH

STATEROOM

### DELUXE OCEANVIEW Stateroom with Navigator's Verandah (Category 7)

Queen-size bed, single convertible sofa, privacy divider, split bath, enclosed private verandah with limited views. SLEEPS 3 • 268 SQ. FT.,

Deck 4

Walt Disney Theatre



#### Deluxe Oceanview Stateroom (Category 9) Queen-size bed, single convertible sofa, pull-down

privacy divider, split bath window view SLEEPS 3-4 • 214 SQ. FT.

Deck 3

upper berth (in some),



#### Deluxe Inside Stateroom (Category 10) Queen-size bed, single

Deck 2

convertible sofa, pull-down upper berth (in some), privacy divider, split bath. SLEEPS 4 • 214 SQ. FT.



Stateroom (Category 11) Queen-size bed, single convertible sofa, pull-down upper berth (in some), privacy divider, bath. SLEEPS 3-4 • 184 SQ. FT.

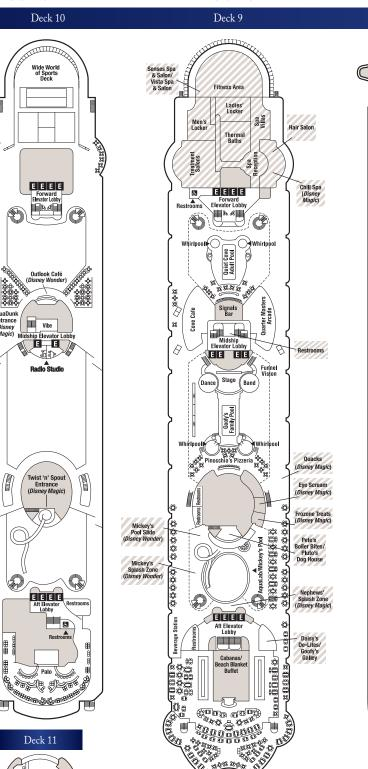
Deck 1

# Concierge Royal Suite

- Concierge 2-Bedroom
- Concierge 1-Bedroom
- Deluxe Family Oceanview Stateroom with Verandah
- Deluxe Family Oceanview Stateroom with Verandah
- Deluxe Family Oceanview Stateroom with Verandah
- Deluxe Oceanview Stateroom with Verandah
- Deluxe Oceanview Stateroom with Verandah
- Deluxe Oceanview oom with Verandah
- Deluxe Oceanview Stateroom with Verandah Deluxe Oceanview Stateroom
- with Navigator's Verandah<sup>†</sup> Deluxe Oceanview
- Stateroom
- Deluxe Oceanview
- Deluxe Oceanview Stateroom
- 10A Deluxe Inside Stateroom
- 10B Deluxe Inside Stateroom
- 10C Deluxe Inside Stateroom
- 11A Standard Inside Stateroom
- 11B Standard Inside Stateroom
- 11C Standard Inside Stateroom

E.

FORWARD



Accessible Staterooms

Connecting staterooms for

Disney Magic and Disney Wonder.

**E** Elevator

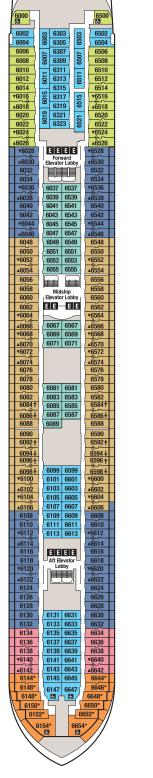


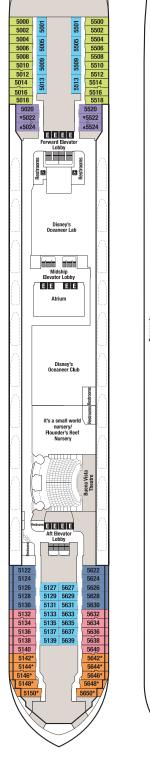
Accessible only on Disney Magic

40000 aboard Disney Magic only.

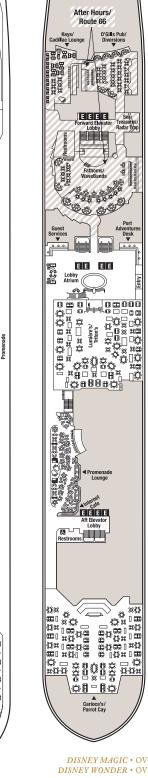
†0000 Additional connecting staterooms


\* Solid white wall Verandah











DISNEY MAGIC • OVERALL LENGTH: 984 FEET • GROSS TONNAGE: 84,000 • 877 STATEROOMS DISNEY WONDER • OVERALL LENGTH: 964 FEET • GROSS TONNAGE: 83,000 • 877 STATEROOMS SHIPS' REGISTRY: THE BAHAMAS • HOME PORT: PORT CANAVERAL

DCL-15-39340 6323R